

MSR Gold™ FastFit

MSR Gold™ 2500/2 FastFit 1CT

All lamps burn out eventually, but when this happens with single ended MSR Gold™ FastFit, it is replaced in seconds – thanks to the specially designed lamp base and lamp holder. This lamp provides a high beam intensity of pure, white light for a truly illuminating performance, while the gold-plated caps provide superior heat protection and prevent premature failure. P3 technology allows use in any position and at higher temperatures, further extending lamp life and consistency of high-quality light output. Also, because the FastFit design is applied to Philips Halogen lamps, switching between lamp technologies can be done quickly and easily. The Philips MSR GoldTM 1200 FastFit can be operated in a lamp wattage range between 800W and 1400W.

Product data

• General Characteristics

System Description FastFit Cap-Base PGJX50 Cap-Base Information PGJX50 Execution

Operating Position Entertainment Main Application

Life to 50% failures 750 hr

EM

Dimmable

Yes

· Luminaire Design Requirements

Pinch Temperature 500 (max) C **Bulb Temperature** 950 (max) C

• Product Dimensions

Overall Length C 153 (max) mm 35.5 (max) mm Diameter D Width F 50 mm

73.9 (min), 74.9 (nom), 75.9 (max) Light Center Length

mm Arc Length O 9.5 mm

• Product Data

Order code 928106405115 928106405115 Full product code

MSR Gold™ 2500/2 FastFit 1CT Full product name MSR Gold 2500/2 FastFit 1CT/4 Order product name

Pieces per pack Packing configuration Packs per outerbox

8718291221319 Bar code on pack -

EAN1

8718291221326 Bar code on outerbox - EAN3

Logistic code(s) -928106405115

12NC

0.150 kg Net weight per piece

• Light Technical Characteristics

Color Code Color Rendering 85 Ra8 Index 7200 K Color Temperature Color Temperature 7200 K Technical 301 -Chromaticity Coor-

dinate X

Chromaticity Coor-325 -

dinate Y

Luminous Flux Lamp

EM

Luminous Efficacy 77 Lm/W

187500 (min), 193000 (nom) Lm

Lamp EM

• Electrical Characteristics

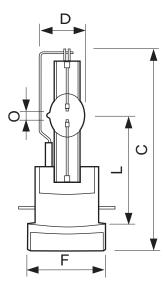
2500 W Lamp Wattage Lamp Wattage Tech-2500 W nical

Lamp Current 19.53 A 198 (min) V Ignition Supply

Voltage

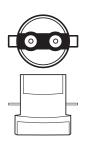


Dimensional drawing



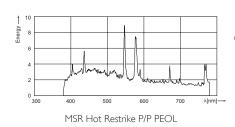
MSR Gold™ 2500/2 FastFit 1CT

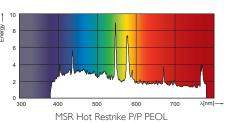
Product	A (Min)	A (Norm)	A (Max)	C (Max)	D (Max)	D1 (Norm)	F (Min)	F (Norm)	F (Max)	L (Min)	L (Norm)	L (Max)	O (Norm)
MSR GOLD 2500/2 FastFit	-	-	=	153	35.5	=	-	50	-	73.9	74.9	75.9	9.5



PGJX50

Photometric data







 $\ \odot$ 2015 Koninklijke Philips N.V. (Royal Philips) All rights reserved.

Specifications are subject to change without notice. Trademarks are the property of Koninklijke Philips N.V. (Royal Philips) or their respective owners.