

LED driver



Datasheet

CertaDrive LED drivers – Linear HV non-isolated CertaDrive 40w 360mA 110V 230V

Fixed current/voltage LED drivers for high volume LED propositions

The CertaDrive LED drivers are designed to fulfill the market need for essential lighting. The CertaDrive LED drivers offer basic specifications such as specific current and voltage settings, optimal to operate CertaFlux LED modules. Life time of the driver is set at 50,000 hours. Philips will extend the portfolio of CertaDrive LED drivers to match high volume CertaFlux LED line propositions as well as high volume opportunities of other LED board manufactures.

Benefits

- Design freedom
- Optimized to operate CertaFlux
 LED lines
- 3-years warranty

Features

- Small dimensions
- Specific current and voltage
- 50.000 hours life time
- Fast Time to Market

Application

- Waterproof luminaires
- Recessed, surface and
 - suspended luminaires in offices
- High bay luminaires

Electrical input data

Specification item	Value	Unit	Condition
Nominal input voltage	220240	V _{ac}	performance range
Nominal input frequency	5060	Hz	
Nominal input current	0.21	A	@230V @ full load
nput voltage	230	V _{ac}	
Iominal input power	46	W	@230V @ full load
ower factor	>= 0.9		@ full load. See graph.
otal harmonic distortion	<= 20	%	@ full load. See graph.
ficiency	90	%	@230V @ full load
ominal input voltage DC	186250	V _{dc}	
lominal input current DC	0.21	A	Input voltage 230 V_{dc} , full load
nput voltage AC	202254	Vac	Operational range
put frequency AC	47.563	Hz	Maximum permissible range
nput voltage DC	186250	V _{dc}	Maximum permissible range

Electrical output data

Specification item	Value	Unit	Condition
Regulation method	Constant Current		
Output voltage	80110	V _{dc}	
Output voltage max.	300	V	Peak voltage at open load
Output current	0.36	А	Full output current setting
Output current tolerance	± 8	%	
Output current ripple LF	<= 30	%	Ripple = peak / average
Output power	2942	w	Full output

Electrical data controls input

Specification item	Value	Unit	Condition
Control method	Fixed		

Logistical data

Specification item	Value
Product name	CertaDrive 40w 360mA 110V 230V
Order code	871869649176800
Logistic code 12NC	9290 009 74906
EAN3	8718696491775
Pieces per box	20


Wiring & Connections

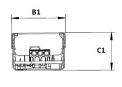
Specification item	Value	Unit	Condition
Input wire cross-section	0.51.5	mm ²	WAGO744, solid wire
	1620	AWG	WAGO744, solid wire
Input wire strip length	89	mm	
Output wire cross-section	0.51.5	mm ²	WAGO744, solid wire
	1620	AWG	WAGO744, solid wire
Output wire strip length	89	mm	
Maximum cable length	600	mm	Total length of wiring including LED module, one way



Dimensions and weight

Specification item	Value	Unit	Condition
Length (A1)	209	mm	
Width (B1)	30	mm	
Height (C1)	21.5	mm	
Fixing hole diameter (D1)	4.1	mm	
Fixing hole distance (A2)	195	mm	
Weight	148	gram	





Operational temperatures and humidity

Specification item	Value	Unit	Condition
Ambient temperature	-20+50	°C	
Tcase-max	75	°C	Maximum temperature measured at Tc-point
Tcase-life	65	°C	Measured at T _c -point
Maximum housing temperature	110	°C	In case of a failure
Relative humidity	1090	%	Non-condensing

Storage temperature and humidity

Specification item	Value	Unit	Condition
Ambient temperature	-25+85	°C	
Relative humidity	595	%	Non-condensing

Lifetime

Specification item	Value	Unit	Condition
Driver lifetime	50,000	hours	Measured temperature at T_c -point is T_{case} -life.
			Maximum failures = 10%

Programmable features

Specification item	Value	Remark	Condition
Set output current (AOC)	No	See Design-in guide.	Default output current: <= 360 mA
ED module temperature derating (MTP)	No		
Constant Lumen Over Lifetime (CLO)	No		
C emergency dimming (DCemDIM)	No		
orridor mode	No		
nergy metering	No		
liagnostics	No		

Features

Specification item	Value	Remark	Condition
Open load protection	Yes		Automatic recovering
Short circuit protection	Yes		Automatic recovering
Over power protection	Yes		Automatic recovering
Hot wiring	No		
Suitable for fixtures with protection class	1		per IEC60598

Certificates and standards

Specification item	Value
Approval marks	CB / CCC / CE / ENEC
Ingress Protection classification	20

Inrush current

Specification item	Value	Unit		Condition
Inrush current I _{peak}	8	А		Input voltage 230V
Inrush current T _{width}	60	μs		Input voltage 230V, measured at 50% I _{peak}
Drivers / MCB 16A type B	<= 24	pcs		
		МСВ	Rating	Relative number of LED drivers
		В	10A	63%
		В	13A	81%
Ipeak		В	16A	100% (stated in datasheet)
Twidth	\mathbf{A}	В	20A	125%
	1	В	25A	156%

с

c c

С

С

10A

13A

16A

20A

25A

104%

135%

170%

208%

260%

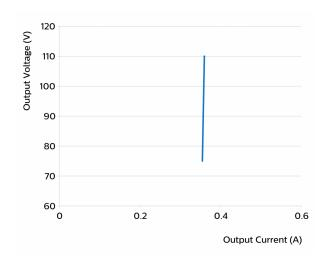
Specification item	Value	Unit	Condition
Typical touch current	0.33	mA peak	Acc. IEC61347-1. LED module contribution not included

Surge immunity

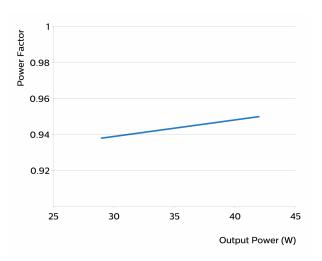
Specification item	Value	Unit	Condition
Mains surge immunity (diff. mode)	1	kV	Acc. IEC61000-4-5. 2 Ohm, 1.2/50us, 8/20us
Mains surge immunity (comm. mode)	2	kV	Acc. IEC61000-4-5. 12 Ohm, 1.2/50us, 8/20us

Graphs

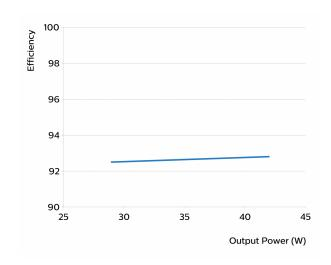
Operating window



Power factor versus output power



Efficiency versus output power





©2015 Koninklijke Philips Electronics N.V.

All rights reserved. Reproduction in whole or in part is prohibited without the prior written consent of the copyright owner. The information presented in this document does not form part of any quotation or contract, is believed to be accurate and reliable and may be changed without notice. No liability will be accepted by the publisher for any consequence of its use. Publication thereof does not convey nor imply any license under patent- or other industrial or intellectual property rights. Data subject to change.

Date of release: July 10, 2015

www.philips.com/technology